PRTFOX Handheld Inkjet Printer

Contents



Product Introduction



Product Features



Instructions for use



Application scenario

01 Product Introduction

1 Product structure





PRTFOX Printer



Ink cartridge



Manual



USB data line







3 Product parameter

Content	Parameter
Model	PRTFOX
Communication mode	WiFi
APP	Android、los
Status Display	Green means ready status; blue means printing status; red means alarm status
Languages	Chinese, English, German, Arabic, Spanish, Russian, Japanese, Korean, Italian, Portuguese, French, Hindi, Thai, Vietnamese, Persian, Turkish,
	Traditional Chinese
Printing Content	Text, numbers, symbols, QR codes, barcodes, pictures, time, date, counter, etc.
Printing height	12.7mm
Printing distance	2-5mm (Distance between nozzle and object)
Ink capacity	42ml
Ink type	Solvent ink cartridge
Ink color	Black, Magenta, Cyan, Green
Printing material	Wood, carton, stone, pipe, metal, plastic, aluminum foil, cable, etc.

Content	Parameter
Image Format	JPG、BMP、PNG
Printing accuracy	300DPI
Printing speed	30m/min
Print area	12.7mm×500mm
Battery capacity	500mAH
Power	5V 1A
Continuous printing time	3 hours
Standby time	3.5 hours
Power interface	type-c
Weight	521g
Size	220*130*45mm
Working temperature	5-35℃
Working humidity	10%-80%

02 Product Features

1 Features

Simple and stylish Humanized industrial User friendly compact design





Machine with ink cartridges
Less than the weight of a bottle of milk

Pocket size design Easy to carry Anytime, anywhere,





Printing speed can be up to 30m/min
Print as you want and print as you like

2 Portable protective cover



- 1. Concise and integrated design, the protective cover is multifunctional;
- The design of the magnetic adsorption to protect the nozzle, easy operation with protection;
- Prevent dry head and provide physical protection to make the ink cartridge more durable;
- Just put on the protective cover of the nozzle after use, no need to remove ink cartridges frequently;

Push-in installation



- 1. The direct-push ink cartridge installation design allows you to install it with one push. It also provides upgrade protection for the ink cartridges;
- 2. The ink cartridges can be disassembled and assembled with electricity, there is no need to worry about damaging the print head;
- 3. Inductive integrated cover design, closing the cover can trigger the sensor. The device will enter into the printing state immediately.

Small space printing



Removable print head module design.

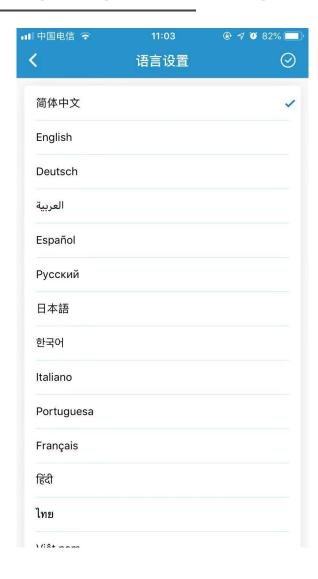
Can print in a small space with a height less than 1.3cm and a width Larger than 3.6cm.

Gouki Gouki Gouki Gouki Gouki Gouki Γουκι Gouki

- 1、Chinese Fonts:宋体、华文彩云、华文 行楷、微软雅黑、华文琥珀
- 2、Foreign fonts: Arial/Arial Black、Helvetica、Garamond、Frutiger、Bodoni、Futura、Times、Akzidenz Grotesk、Offician、Gill Sans



Language settings



Chinese, English, German, Arabic, Spanish, Russian, Japanese, Korean, Italian, Portuguese, French, Hindi, Thai, Vietnamese, Persian, Turkish, Traditional Chinese

7

7 APP Introduction



1.Operation interface







Andriod English Version IOS

Andriod Chinese Version

2.APP Download Entry

03 Instructions for use

Printing steps

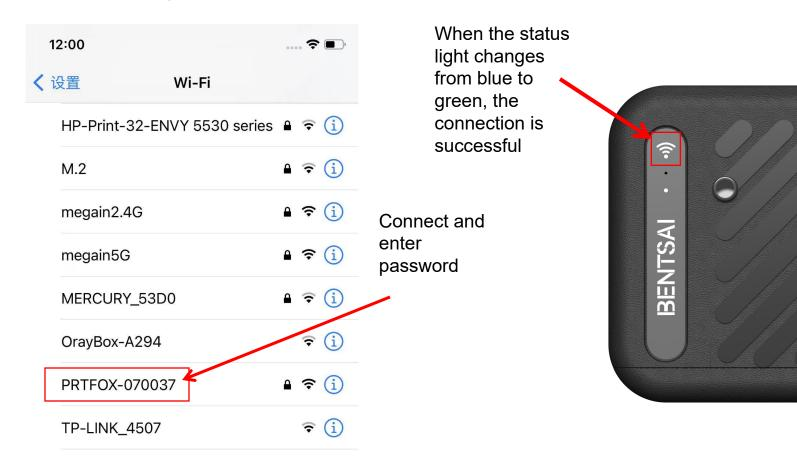
1.Press the power button for 3 seconds, the indicator light turns on (the indicator light changes from white to green, and the printer is ready).

The indicator light from white to green

Power button

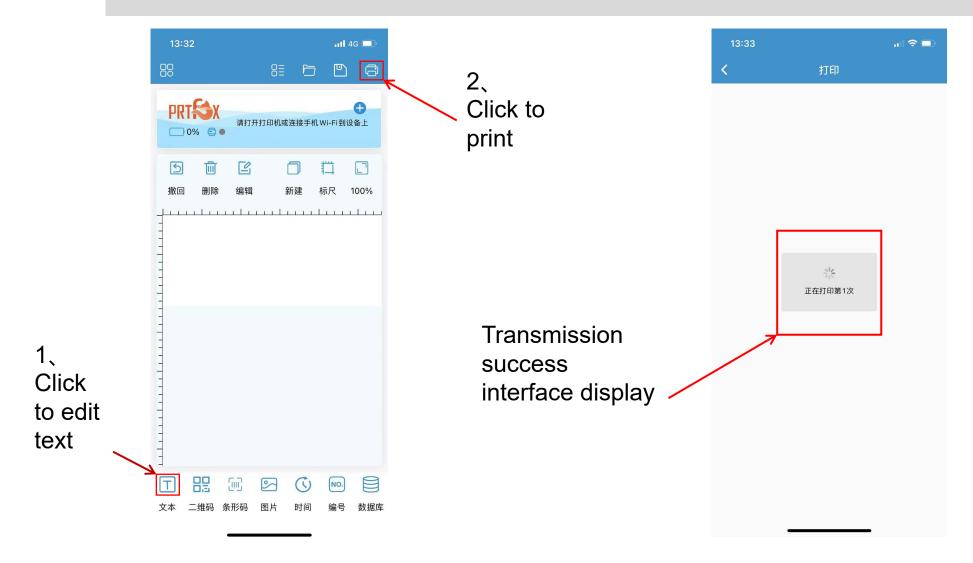
Printing steps

2. Connect the mobile phone to the WIFI with the machine name "PRTFOX--xxxxx" and enter the password: 12345678. After the connection is successful, the WIFI status light will change from blue to green.



Printing Steps

3. "add"and "edit" the text you need, click "Print", the interface displays "Printing X times".





Printing Steps

4. After the machine's indicateor light turns to blue, it means it enters the printing state, press the print button and print the content you need.





04 Application scenario

Usage Scenarios



DIY Items



Home application



Outdoor Entertainment



Office Using



Production and retail

Thanks!